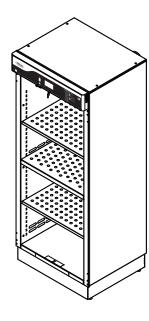


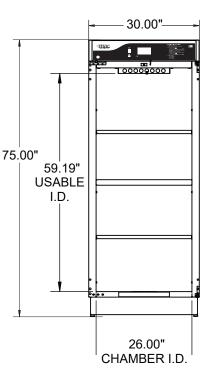


Model # SWC243074-TS


DIMENSIONS

SHOWN WITH STANDARD 4" BASE





FRONT VIEW



SPECIFICATIONS

DOOR REMOVED FOR CLARITY

- ----

Overall Size 26.5"D x 30"W x 74.5"H (673.1mm x 762mm x 1892mm) 2 Adjustable Shelves, 1 Fixed Shelf

Chamber I.D. 23"D x 26"W x 61"H (584.2mm x 660.4mm x 1549mm) 21.1 Cubic Feet Storage Temperature Range 90°-160° F (Tolerance +/- 3° F) **Electrical** 120V, 6.5 Amp, 50/60 Hz, .47 kWh (Avg.), 1604 BTU/hr (Avg.)

Door Types Stainless Steel or Glass

> MAC Medical, Inc. Publication No. SPEC-29 Rev C January 2023

Information regarding this product is subject to change without prior notice.